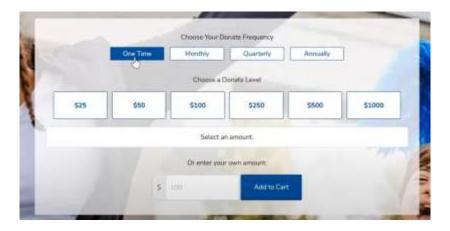
HOW TO: Donate to the Buddy Walk (or Specific Buddy Walk Team)

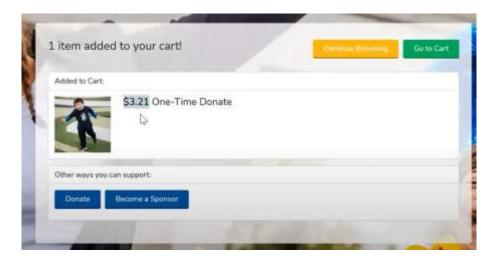
1. Go to 2021 Buddy Walk website: www.buddywalkcharlotte.org and click on **DONATE** button.



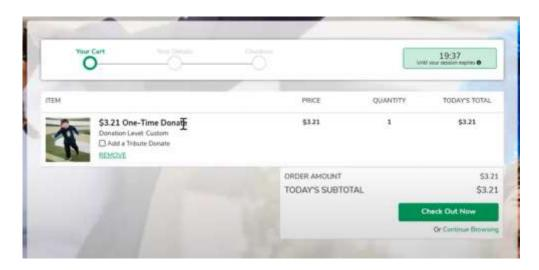
Choose your **DONATION FREQUENCY**. Most donors choose one-time donation for the Buddy Walk.
However, you can choose from other frequencies if you like. Select from the list of predetermined **DONATE** LEVEL amounts or enter your own donation amount and click **ADD TO CART**.



3. On the next screen verify your donation amount and frequency is correct, then click **GO TO CART.**

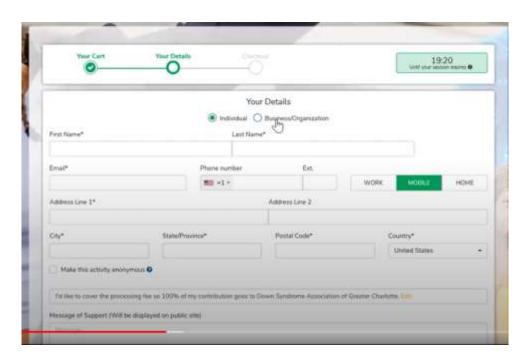


4. Double check to be sure your donation information is correct and then click on CHECK OUT NOW.



5. Enter your contact information. BE SURE TO INDICATE WHETHER YOU ARE DONATING AS AN INDIVIDUAL PERSON OR AS A BUSINESS/ORGANIZATION. If you would like to cover processing fees so 100% of your donation goes to the Down Syndrome Association of Greater Charlotte please indicate so. Optional: Add a message of support to be displayed on our event website.

MAKE SURE NOT TO FORGET THIS STEP! CLICK ON SELECT FUNDRAISER to 1) either make a general Buddy Walk donation to our organization, OR 2) to donate to a specific Buddy Walk team or person. The dropdown menu is ordered by a person's first name, their team affiliation and if they are a team captain. Then click **CONTINUE.**

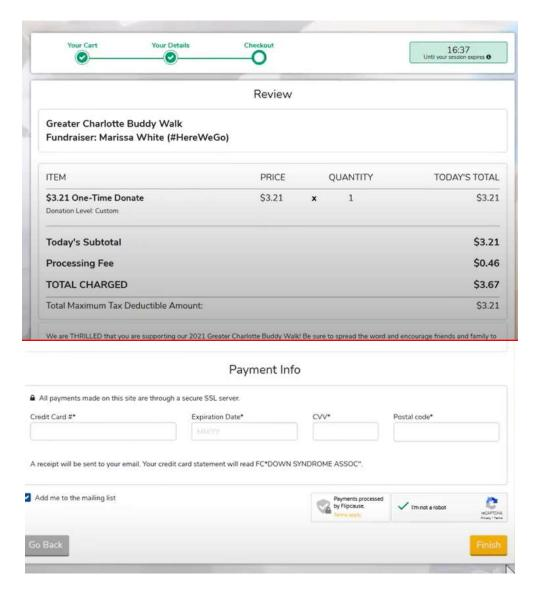


6. Verify that your information is correct.

Information should include:

- a. The Event Name
- b. The Fundraiser/Team you are donating to
- c. Fundraising amount and frequency
- d. Processing fees (if you choose to cover them)
- e. Total amount due

Scroll down to enter your payment information. Click "I am not a robot" and click FINISH.



7. You will then be taken to a CONFIRMATION PAGE and will be sent a CONFIRMATION EMAIL.

THANK YOU for supporting the Greater Charlotte Buddy Walk!

QUESTIONS? Feel free to call us at 704-536-2163 or email us buddywalkclt@gmail.com